



Transnational Meeting no. 5 Sisak (Croatia)

Prepared by ZS10 Zabrze







PREFLIGHT CHECKLIST

Presentation project - Szymon Domek

Presenting - Tomasz Kądziołka









Binding

 You have to put jumper to transmitter and give him power.









Binding



 You have to turn on Turnigy with pressing bind button.

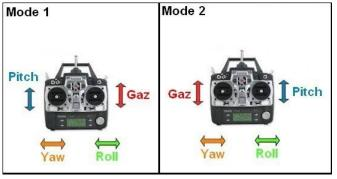









Turnigy





- Check battery level
- Chcek battery voltage
- Check if switches are in the same position
- Check that everything fits together and is not destroyed
- Check selected mode





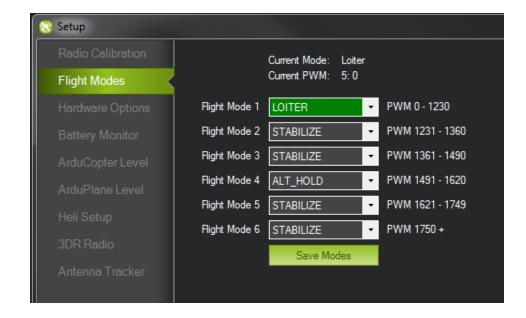






Turnigy

Check switches









Mission Planner

Check if port and bitrate is ok









 Check that everything fits together and is not destroyed

Check battery level

Check hdop











- Check if GPS is working
- Check number of satelits









Check barometer









Check gyroscope









Check compass

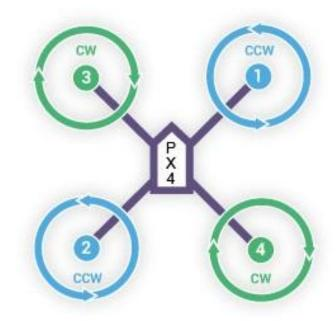








Check motors



QUAD X









Location

- Check if area is legal
- Check if the area it's free of trees











Location

Check if weather is good











Thank you for attention



